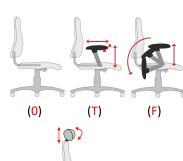


easiSpec ® Remote Seating Assessment

PLEASE NOTE: It is virtually impossible for someone to measure themselves accurately so please ask someone to help you with this exercise. Please use a 4 leg chair with no arms and make sure you sit upright and square to help ensure accurate measuring.

- Measure from seat surface vertically to the outside edge of client's shoulder about where the seam of a sleeve would normally be (as shown)
- Select the most appropriate Back Height from section [A] and enter the relevant code into Box 1 to start your unique order reference
- Place a rigid marker (e.g. a hard-back book) behind the client, protruding out to one side
- Place another marker (e.g. a ruler) behind the client's knee ensuring it is square on
- Measure the distance between the two markers (as shown) and note this dimension (Seat Depth)
- Place hands to the outside side of both thighs with thumbs extended vertically (as shown)
- Measure the distance between the two thumbs and note this dimension (Seat Width)
- Select the most appropriate seat by Depth & Width from section [B] and enter the relevant code in Box 2
- Measure the distance between the floor and the underside of the back of knee
- Select the most appropriate seat height from section [C] and enter the relevant code in Box 3
- Decide if you require Arm rests and choose the between the two versions
 (T) & (F) in section [E]
- If you prefer without Arms enter code (0)
- Enter the relevant code in Box 5
 - Decide if you require Neck Support (N) as shown in section [F]
- If you prefer without Neck Support enter code (0)
- Enter the relevant code in Box 6
- Next decide which posture and/or design enhancements you require and tick the boxes accordingly
- And finally select your choice of fabric/ colour
- Place your order and your uniquely tailored ZentoFit chair will be with you in app 10 working days.



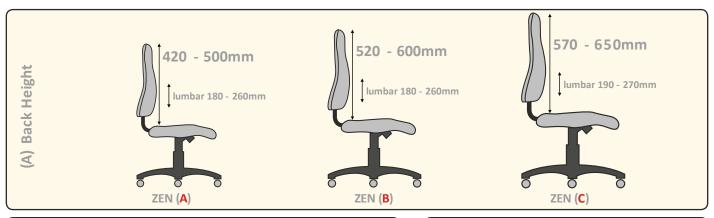


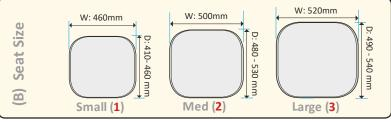




easiSpec®order form

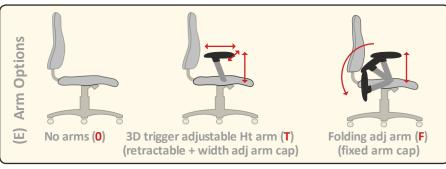
customer order no.













posture enhancements (tick required choices in yellow box) i) coccyx relief cut out (rear of seat) ii) sacral/ pelvic support (placed below lumbar support) iii) air cell seat (enhanced seat comfort) design enhancements iv) polished aluminium base v) upholstered outer back

Deliver to:	
Name:	
Address:	
Contact no:	

your unique order reference is:		
(1) (2) (3) (4) (5) (6)		
ZEN - 5		
fabric choice colour		
optional extras		
posture enhancements		
i) coccyx relief cut out (rear of seat) ii) sacral/pelvic support (below lumbar support)		
iii) air cell seat (enhanced seat comfort)		
design enhancements		
iv) polished aluminium base		
v) upholstered outer back		



For help, assistance or advice, please contact us:

Telephone: 01639 844 500

Email: sales@healthyworkstations.com Website: www.healthyworkstations.com